

Web Author Customizations Getting Started



Mihaela Calotescu Software Developer, Syncro Soft mihaela@oxygenxml.com

An Oxygen XML webinar. © 2024 Syncro Soft SRL. All rights reserved.







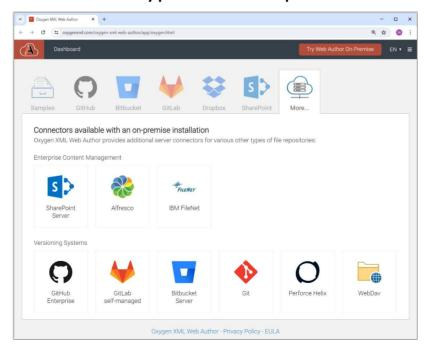
Agenda

- Web Author built-in functionality
- What can be customized?
- How can Web Author be customized?
 - Options
 - Frameworks
 - Plugins
- Guidance & Help
 - Documentation
 - Troubleshooting deployment errors
 - Technical support



Web Author Built-in Functionality

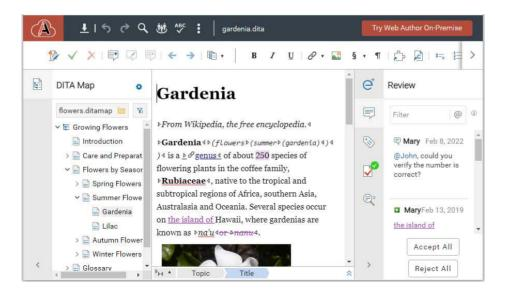
- Dashboard
 - Create and open documents
 - Server connectors for various types of file repositories





Web Author Built-in Functionality

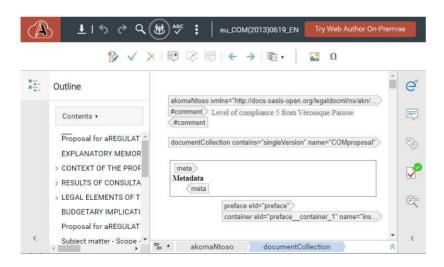
- Editor
 - Support for editing DocBook, DITA, XHTML, TEI documents and more
 - Support for concurrent editing and review in any XML document





Sample customization use-cases:

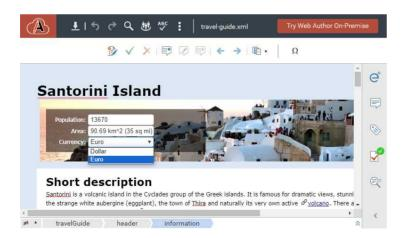
- Integrate a File Storage Service to open/create documents
- Add editing support for custom XML formats





Sample customization use-cases:

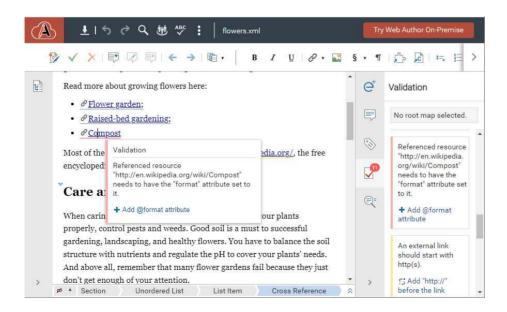
- Add custom dictionaries
- Add custom term lists for the spell checker
- Add inline form controls





Sample customization use-cases:

- Customize the views, toolbars, menus or content completion list
- Impose validation rules and quick fixes





Other sample customization use-cases:

- Integrating Concurrent Editing
- Controlling the Behavior of Drag/Drop Operations
- Customize the PDF Publishing Support
- Integrating Web Author with a User Management System



How Web Author can be Customized

By Options

Change settings directly in the Administration Page UI or manually add entry elements in an options XML file

By Frameworks

Create a package containing document type specific configuration files and code that implement Oxygen API and upload it using the Administration Page

By Plugins

Create a package containing code that implements the Oxygen API and upload the package using the Administration Page UI



Customize With Options

- What options are available in Web Author?
- Where is the options file located on the server?
- How to set an option that is common with Oxygen XML Editor/Author?

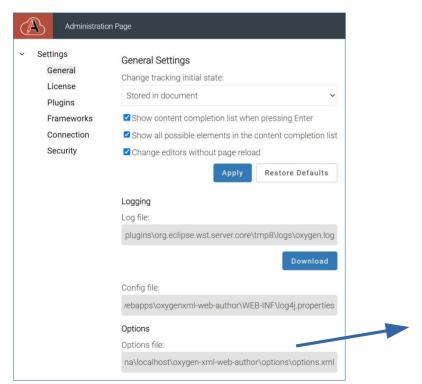


What Options are Available in Web Author?

- Common with the ones from Oxygen XML Editor/Author, like:
 - Expand or hide the referenced content (in Author mode)
 - Show or hide comment and processing instruction nodes (in Author mode)
 - Set the number of characters after which a hard line-wrapping action is performed (in XML)
- Specific Web Author options, like:
 - Security Options
 - Custom Options for the Git, SharePoint or Outline Plugins



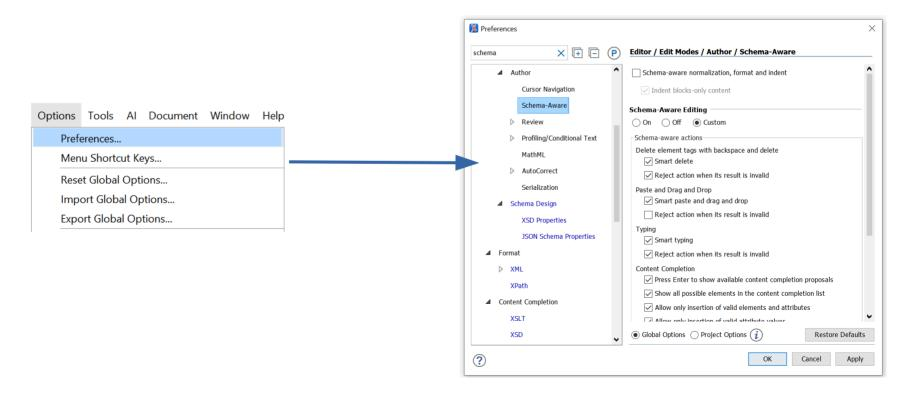
Where is the Options File Located?





How to Set an Option That is Common to Oxygen XML Editor?

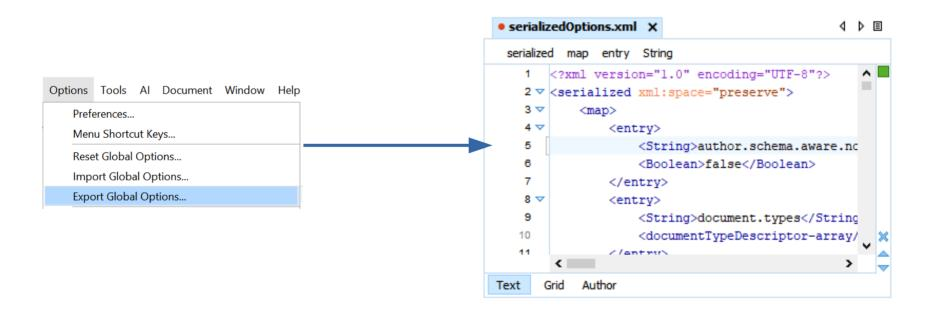
1. Use the "Preferences" dialog from Oxygen XML Editor to set the option





How to Set an Option That is Common to Oxygen XML Editor?

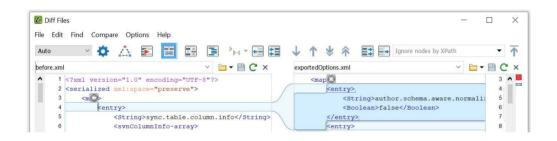
2. Use the "Export Global Options..." action to export the options before and after





How to Set an Option That is Common to Oxygen XML Editor?

3. Check what entry was changed, using the Diff Files Tool



- **4.** Copy the modified <entry/> in Web Author's options.xml file
- 5. Restart the Web Author server



Frameworks (Document Types Customizations)

- What is a Framework?
- How to create a Framework ?
- How to test a Framework?
- How to upload a Framework in Web Author?



What is a Framework?

It provides editing support for a specific XML vocabulary (document type).

The framework can impose:

- The association rules (with a specific document type)
- The validation rules
- The document rendering (using CSS stylesheets)
- The editing actions
- The documents templates
- The XML catalogs (used for resolving references)
- Advanced functionality through JAVA and JavaScript Oxygen API



How to Create a Framework?

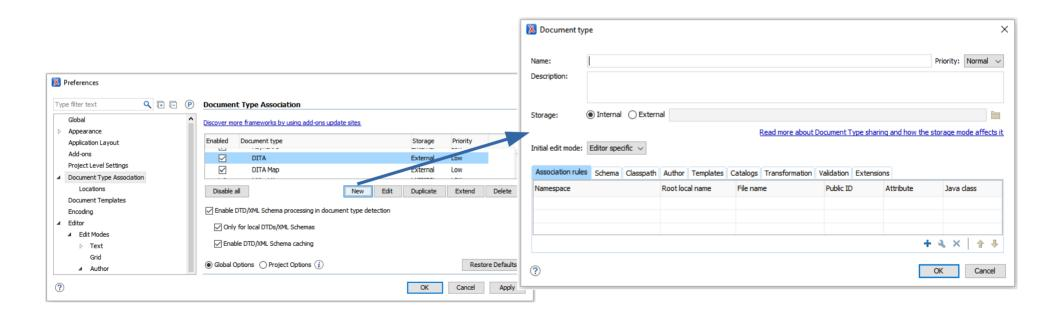
Use Oxygen XML Editor/Author to easily create or extend frameworks

- Download a kit from the website
- Request a trial license from the installation wizard



How to Create a Framework?

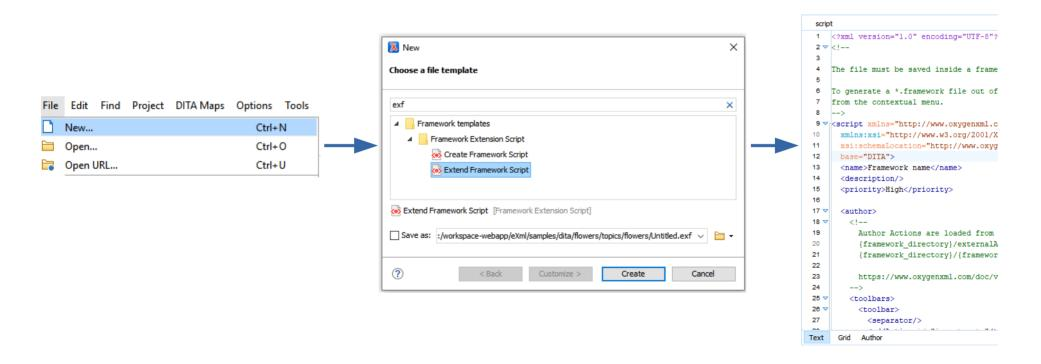
Create or Extend a framework using the "Document Type" dialog





How to Create a Framework?

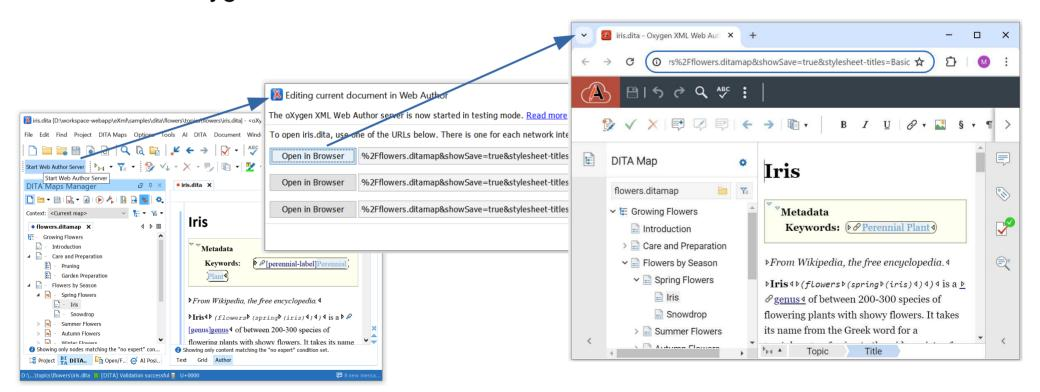
Create or Extend a framework using an Framework Script





How to Test a Framework?

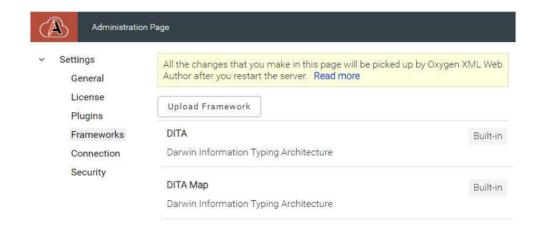
Oxygen XML Editor/Author + Web Author Test Server Add-on





How to Upload a Framework in Web Author?

- Go to "Administration Page"
- Select "Frameworks"
- Use "Upload Framework" action
- Restart the Web Author server



The uploaded framework should be a ZIP or JAR archive that contains exactly one folder (with a .framework or .exf file inside and other supporting files)



Oxygen API for Frameworks

- JavaScript API
 - Used to create client-side customization
 - Some possible use-cases include:
 - Create custom actions and add them to the toolbar or contextual menu.
 - Create custom form controls
 - Add custom views
- Java API
 - Used to create server-side customization
 - Can be used to:
 - Create operations to be executed when the user invoke specific actions
 - Control advanced functionality like: filter document styles or resolve references, using JAVA Framework Extensions (see the Extensions tab of the Document type configuration dialog)



Using Frameworks created for Oxygen XML Editor

- High degree of compatibility
- CSS limitations, like:
 - The -oxy-style CSS property is not supported.
 - The :hover pseudo-class is only available for mouse-enabled platforms.
 - The focus and focus-within pseudo-classes are not supported.

Actions compatibility limitations

If the *framework* contains custom **Author** mode operations (Java implementations of the ro.sync.ecss.extensions.api.AuthorOperation interface), they can be enabled to be used by the Oxygen XML Web Author using the ro.sync.ecss.extensions.api.WebappCompatible annotation.

Sometimes this is just a matter of annotating your custom Java class. In other cases (for example, when the AuthorOperation is used to show a custom Java Swing dialog box), it has to be re-implemented in JavaScript.



Write Java Unit Tests for a Framework

Sample Java Unit Test For a Framework:

https://github.com/oxygenxml-incubator/oxygen-sample-frameworks/tree/main/sample-java-unit-test

```
46
         @Test
         public void testRootElementStyles() throws Exception {
47 V
           File testFile = new File("src/test/resources/sample-doc.xml");
48
           AuthorDocumentModel authorDocumentModel = createAuthorDocumentModel(testFile);
49
50
           AuthorElement rootElement =
51
52
               authorDocumentModel.getAuthorDocumentController().getAuthorDocumentNode().getRootElement();
53
           Styles rootElementStyles =
               authorDocumentModel.getAuthorAccess().getEditorAccess().getStyles(rootElement);
54
55
           Color rootColor = rootElementStyles.getColor();
56
57
           Color redColor = new Color(255, 0, 0);
58
           boolean isRedColorOnRoot = rootColor.equals(redColor);
           assertTrue(isRedColorOnRoot);
59
60
```



Sample Frameworks Customizations

https://github.com/oxygenxml-incubator/oxygen-sample-frameworks

Using the frameworks

To use the frameworks in Oxygen XML Web Author, you should:

- 1. Make sure you have Oxygen XML Web Author version 24 or later.
- 2. Download the entire repository
- 3. Create an archive with just the folder that contains the desired framework
- 4. Go to the Web Author Administration Page
- 5. In the Frameworks section, click *Upload Framework* and choose the archive made at step 2.



Customize With Plugins

- What is a Plugin?
- JavaScript Plugins
- JAVA Extension Types for Plugins
- How to upload a Plugin
- Sample Plugins



What is a Plugin

- A package containing files that adds extra functionality to Web Author using a series of application-provided extension points
- Can contain client-side customization code that uses the JavaScript API
- Provides multiple JAVA extensions types that can be used for specific customizations



JavaScript Plugins

https://www.oxygenxml.com/maven/com/oxygenxml/oxygen-webapp/26.1.0.0/jsdoc



Implementing a Custom Action

Customizing the Side Views

Presenting a Dialog to the User

Implementing a Custom Form Control

Customising the Editor using Loading Options

Modifying the Document

Retrieving Information About the Current Document by Invoking Java Operations from JavaScript Code

How to Remove a Toolbar Button

Show Table Properties action for custom table

Using a Custom URL Chooser



JAVA Extension Types for Plugins

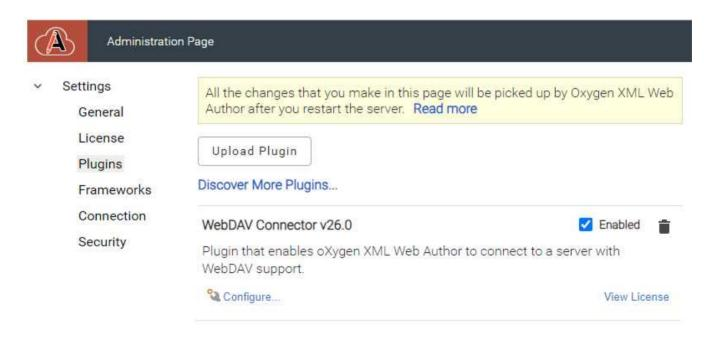
Samples of JAVA Extension Types:

- URLStreamHandler (integrate Web Author with an XML database or CMS)
- WorkspaceAccess (execute code when the application is started)
- WebappServlet (provide an implementation of a servlet-like interface)
- WebappServletFilter (provide an implementation of a javax.servlet.Filter)
- AuthorStylesheet (add a stylesheet to be used for rendering all XML documents)
- WebappCSSResource (specify a CSS stylesheet to be used for styling the interface



How to Upload a Plugin in Web Author

- Go to "Administration Page" and select "Plugins"
- Use "Upload Plugin" action and the Web Author server





Sample Plugins

https://github.com/oxygenxml/web-author-sample-plugins

https://github.com/oxygenxml/web-author-webdav-plugin

https://github.com/oxygenxml/web-author-rest-plugin



Documentation

Customization Guide:
 https://www.oxygenxml.com/doc/ug-waCustom/

JavaScript API Documentation:
 https://www.oxygenxml.com/maven/com/oxygenxml/oxygen-webapp/26.1.0.0/jsdoc

Java API Documentation:
 https://www.oxygenxml.com/InstData/Editor/SDK/javadoc/



Troubleshooting Deployment Errors

- Browser logs
 - Check the Developer Tools in your browser, Console tab
- Server logs
 - Check the Administration Page → General Settings → Options → Logging
 - Locate the log file and check it for errors
 - Locate log configuration file (Administration Page → General Settings → Options)
 and set the debug level to JAVA packages logging, like:

```
log4j.category.org.apache.http.impl.conn=debug
log4j.category.org.apache.http.impl.client=debug
log4j.category.org.apache.http.client=debug
log4j.category.org.apache.http.headers=debug
```



Technical Support

- Forum
 https://www.oxygenxml.com/forum/oxygen-xml-web-author/
- Contact the Support Team using the form on our website https://www.oxygenxml.com/techSupport.html
 here you can add up to 200MB attachments
- Email support@oxygenxml.com